

31049

FORD F150 / EXPEDITION

GROSS LOAD CAPACITY WHEN USED AS A WEIGHT CARRYING HITCH: 5000 LBS. TRAILER WEIGHT & 500 LBS. TONGUE WEIGHT.

GROSS LOAD CAPACITY WHEN USED AS STRAIGHT LINE PULL: 9000 LBS. MAX. LINE PULL.

DO NOT EXCEED VEHICLE MANUFACTURER'S RECOMMENDED TOWING CAPACITY.***

		JU NUI EXCE	ED VEHICLE MANUFACTO	RER 5 RECOMMENDED TOWING CAPACITY.
			Parts List	
ITEM	QTY	PART NUMBER	DESCRIPTION	
1	2	10-10272	BOLT,CAR,1/2-13 UNC,1-3/4,GRD8,YZ	
2	4	10-10306	BOLT,CAR,1/2-13 UNC,2-1/2,GRD8,YZ	FRAME RAIL
3	2	CM-SP6	.250 x 1.00 x 3.00" SQUARE HOLE SPACE	$\overline{\mathbf{x}}$
4	4	CM-SP4	.250 x 1.50 x 3.00" SQUARE HOLE SPACEF	$\overline{\langle}$
5	6	20-00062	NUT, SER-FLANGE,1/2-13 UNC,GRD8,YZ	
6	1	1_2 FISHWIRE	1/2" FISHWIRE	
			FRAME RAIL	EXISTING HOLES 5 6
1117	TOLLIAND	TICLITY 26 LDC		
		EIGHT: <u>36</u> LBS.		
INS	STALL 1	TIME: 30 MINUTES		
INS	STALL N	NOTES:		
ı	NO DRI	LLING REQUIRED		TOW HOOK

NO DRILLING REQUIRED FISHWIRE FASTENERS

INSTALLATION STEPS

- 1) Remove license plate and rubber skirt covering the underside of the front bumper. Push out plastic rivets and reuse later. (Note: license plate will need to be relocated, designed to work with Curt license plate holder Part# 31002.)
- 2) Remove tow hooks, discard existing bolts and nut plates inside frame.
- 3) Fishwire carriage bolts and spacers through end of frame rails and out existing holes as shown.
- 4) Raise hitch into position and secure with flange nuts, finger tight.
- 5) Reinstall rubber skirt using existing rivets.
- 6) Torque all 1/2" fasteners to 110 lb-ft.

PERIODICALLY CHECK THIS RECEIVER HITCH TO ENSURE THAT ALL FASTENERS ARE TIGHT AND THAT ALL STRUCTURAL COMPONENTS ARE SOUND.

Curt Manufacturing Inc., warrants this product to be free of defects in material and/or workmanship at the time of retail purchase by the original purchaser. If the product is found to be defective, Curt Manufacturing Inc., may repair or replace the product, at their option, when the product is returned, prepaid, with proof of purchase. Alteration to, misuse of, or improper installation of this product voids the warranty. Curt Manufacturing Inc.'s liability is limited to repair or replacement of products found to be defective, and specifically excludes liability for incidental or consequential loss or damage.



31049

FORD F150 / EXPEDITION

***DO NOT EXCEED VEHICLE MANUFACTURER'S RECOMMENDED TOWING CAPACITY ***.

FRONT MOUNTED ACCESSORIES

1) Do not exceed front axle Gross Weight Rating (GAWR). Consult owners manual or specification plate located on driver's door frame. Measure gross front axle weight by placing front wheels of loaded vehicle on a scale.

WARNING: Exceeding GAWR may overload the front axle and/or suspension. This could result in **accident**, **property damage and personal injury**.

- 2) Reposition front mounted license plate if obstructed.
- 3) Do not obstruct vehicle lights.
- 4) Allow free air flow into grille opening.
- 5) Rear wheel traction may be reduced. This could effect handling. Reduce speed and drive with caution.
- 6) Accessories extend front of vehicle. This may reduce approach angle. Use caution when parking and maneuvering.
- 7) Do not obstruct driver view.

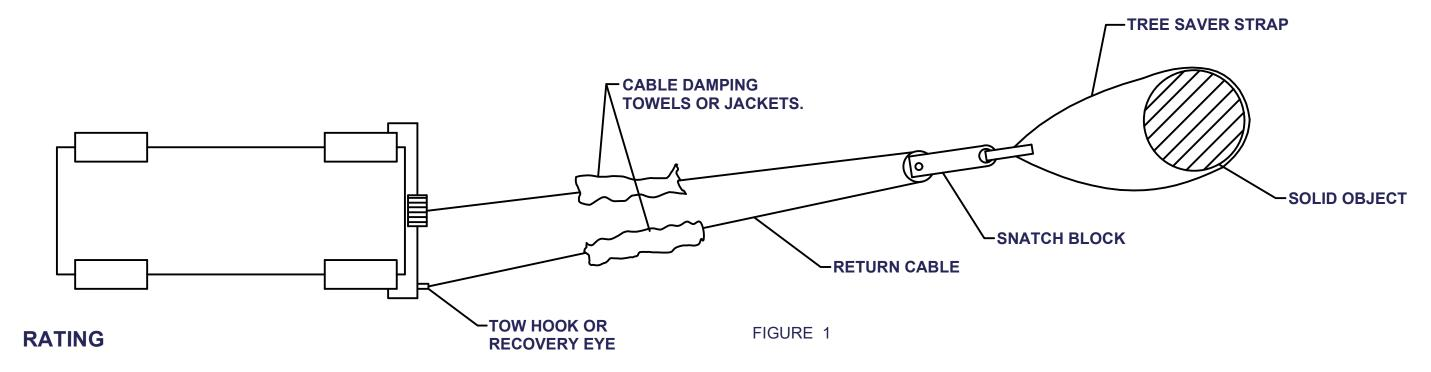
VEHICLE RECOVERY AND WINCHING TIPS

1) Use OEM tow hooks, recovery eyes or a clevis mount for attachment of a tow strap or winch cable.

WARNING: NEVER use a ball and/or ball mount as an anchor point for tow strap or winch cable. Severe personal injury or death could result.

- 2) Observe winch manufacturer's recommendations, cautions and warnings.
- 3) Attach return cable to tow hook or recovery eye when using a snatch block (See figure 1).

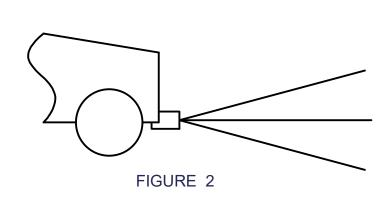
CAUTION: Do not attach return cable to winch mount. This may overload winch mount and/or front mounted receiver.

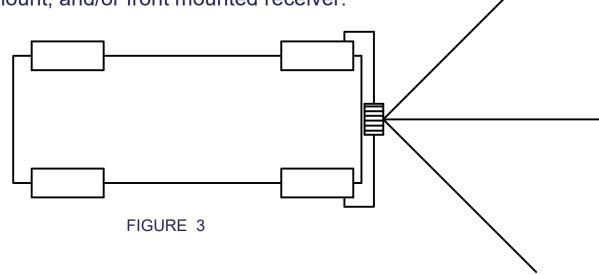


For Maximum line pull rating, winch cable must not exceed:

- 15 degree angle up or down from horizontal (See Figure 2).
- 45 degree angle left or right from straight ahead (See Figure 3).

CAUTION: Exceeding the maximum line pull rating may over load winch, winch mount, and/or front mounted receiver.





Curt Manufacturing Inc., warrants this product to be free of defects in material and/or workmanship at the time of retail purchase by the original purchaser. If the product is found to be defective, Curt Manufacturing Inc., may repair or replace the product, at their option, when the product is returned, prepaid, with proof of purchase. Alteration to, misuse of, or improper installation of this product voids the warranty. Curt Manufacturing Inc.'s liability is limited to repair or replacement of products found to be defective, and specifically excludes liability for incidental or consequential loss or damage.