


Thank you for selecting a WeatherBeater® Floor Liner from Winfield Consumer Products. Your new front floor liners are custom molded to fit your Ford Flex & Lincoln MKT. The liners are made to take the place of your factory floor mats. *For correct fit, it is necessary to remove the factory floor mats before installing your new floor liners*. *However, do not remove the factory-installed carpeting.* 

Your liners are made from an engineering resin that is lightweight and extremely tough and durable. The easiest way to clean your liners is with a damp cloth or sponge. If using a cleaner, 409<sup>®</sup> or Glass Plus<sup>®</sup> work well. Use of Armor All<sup>®</sup>, Son-of-a-Gun<sup>®</sup> or similar items is discouraged as these products make the liners slick.

## INSTALLATION INSTRUCTIONS FOR YOUR FORD FLEX & LINCOLN MKT FRONT FLOOR LINERS



LEFT OR DRIVER'S

RIGHT OR PASSENGER'S SIDE


TO EASE INSTALLATION OF YOUR FLEX / MKT FRONT LINERS, MOVE BOTH FRONT SEATS TO THEIR MOST REARWARD POSITION. ONCE YOU HAVE INSTALLED YOUR LINERS, REPOSITION THE SEATS AS DESIRED.



Thank you for selecting a WeatherBeater® Floor Liner from Winfield Consumer Products. Your new rear floor liners are custom molded to fit your Ford Flex & Lincoln MKT . The liners are made to take the place of your factory floor mats. For correct fit, it is necessary to remove the factory floor mats before installing your new floor *liners*. However, do not remove the factory-installed carpeting.

Your liners are made from an engineering resin that is lightweight and extremely tough and durable. The easiest way to clean your liners is with a damp cloth or sponge. If using a cleaner, 409<sup>®</sup> or Glass Plus<sup>®</sup> work well. Use of Armor All<sup>®</sup>, Son-of-a-Gun<sup>®</sup> or similar items is discouraged as these products make the liners slick.

## **INSTALLATION INSTRUCTIONS FOR YOUR FORD FLEX &** LINCOLN MKT SECOND SEAT FLOOR LINERS FRONT OF VEHICLE




YOUR FLEX & MKT CAN BE EQUIPPED WITH MANY OPTIONS. YOUR NEW WEATHERBEATER LINER IS DESIGNED TO ACCOMMODATE THESE OPTIONS. TO EASE INSTALLATION OF YOUR FLEX / MKT SECOND SEAT LINER, MOVE THE FRONT SEATS FULLY FORWARD. WITH THIS DONE, INSERT THE LINER IN YOUR VEHICLE ONCE LINER IS INSTALLED, REPOSITION THE FRONT SEATS AS DESIRED.

NOTE 1: IF YOUR FLEX HAS A SECOND ROW CONSOLE, YOUR WILL NEED TO TRIM YOUR LINER TO ACCOMMODATE THIS OPTIONAL FEATURE (SEE AREA 1 ABOVE AND PHOTOS ATTACHED ON THE BACK OF THIS SHEET). USE THE MOLDED IN GROOVE AS YOUR TRIMMIING GUIDE. A UTILITY KNIFE OR HEAVY SHEARS WORK WELL FOR TRIMMING.

NOTE 2: IF YOUR MKT HAS A CONSOLE BETWEEN THE FRONT ROW SEATS, YOU WILL NEED TO REMOVE "AREA 2" AS SHOWN ABOVE. TO TRIM SIMPLY REMOVE THE MATERIAL FROM THE LOWERED AREA 9874 Installation Instructions Front\_Back\_Front.doc 03/09/2010 LOCATED ALONG THE BACK CENTER OF THE PART AS SHOWN ABOVE (SEE PHOTOS ON THE BACK OF THIS PAGE). A UTILITY KNIFE OR HEAVY SHEARS WORK WELL FOR TRIMMING.

NOTE 3: IF YOUR MKT OR FLEX HAS THE FULL CONSOLE WITH REFRIGERATOR (COVERS ENTIRE CENTER HUMP AREA IN THE SECOND ROW OF SEATS), YOU WILL NEED TO TRIM YOU LINER. THE HUMP PORTION OF THE LINER CAN EASILY BE REMOVED USING THE MOLDED IN STEP LOCATED ALONG THE TRANSMISSION TUNNEL AS YOUR TRIMMING GUIDE. SEE THE TRIMMING PHOTOS BELOW.



## HUSKY LINERS PRODUCT WARRANTY

Husky Liners guarantees to the original purchaser of Husky Liners products that they will not break or tear under normal usage during the life of the motor vehicle in/on which they are installed. This warranty shall only be effective while the original purchaser owns the motor vehicle and shall not apply to Husky Liners products that have been removed from the original vehicle on which they were installed. This warranty applies only to those parts that are correctly installed in/on the vehicle for which they were intended.

Husky Liners will warrant any part during the warranty period that proves defective in material and/or workmanship under normal installation, use, service, or maintenance. Return alleged defective part to the place of purchase for replacement or refund. Please have a copy of your purchase receipt available when you call. The foregoing is the only express warranty made by the manufacturer and is limited to the duration of this warranty. ANY IMPLIED WARRANTY OF MERCHANTABILITY OR FITNESS FOR A PARTICULAR PURPOSE IS LIMITED IN DURATION TO THE DURATION OF THIS WARRANTY. LABOR CHARGES, INJURIES, OR ANY OTHER LOSS OR DAMAGES WHATSOEVER, INCLUDING THOSE INCURRED IN INSTALLATION ARE EXCLUDED. ADDITIONALLY, PAINTING OF REPLACEMENT HUSKY LINER PARTS AND ANY VEHICLE COMPONENT REPAIR OR REPLACEMENT AS WELL AS INCIDENTAL DAMAGES ARE EXCLUDED.

This warranty is void for damages to the product due to misuse, abuse, neglect, accident, improper installation or any use that violates the instructions furnished by us.

ABNORMAL WEAR AND TEAR ARE NOT COVERED UNDER THIS WARRANTY. Obviously, if your dog chews up your Husky Liner product, it's not covered under the warranty. Likewise, if you shut your Husky Liner in the door of your vehicle, damage to the liner and/or door are not covered. Commonplace, everyday wear on a particular product is considered normal, and is not covered under warranty repair.

Winfield Consumer Products - 800.344.8759 - P.O. BOX 839 - 22425 'D' St. Winfield KS 67156